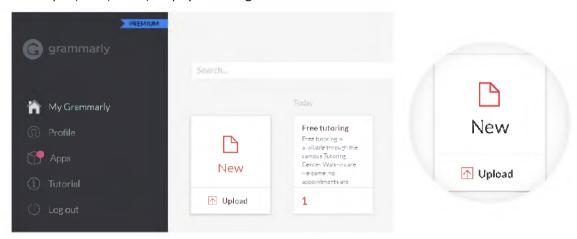
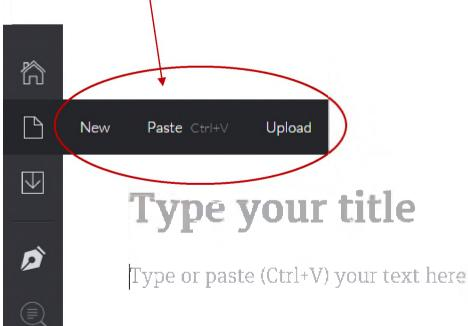


Using Grammarly

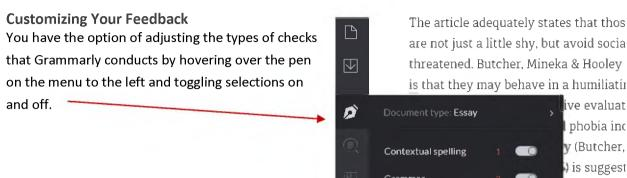
Once you've logged in to Grammarly, you can create a new document or upload a previously saved document (.txt, .doc, .docx, .rtf) by browsing to the file.



You can also upload a document or copy and paste text from within the open document view, as shown below.

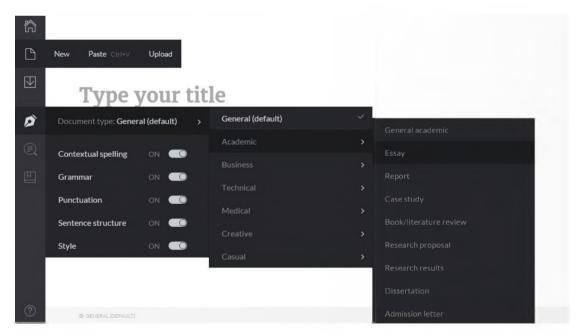






are not just a little shy, but avoid socia threatened. Butcher, Mineka & Hooley is that they may behave in a humiliatir ive evaluat phobia inc y (Butcher,) is suggest Grammar of cognitive Punctuation nowing the heir homev Sentence structure al phobia a Style Instead of

You can also choose the style and type of document you have uploaded in order to get feedback tailored to your assignment.



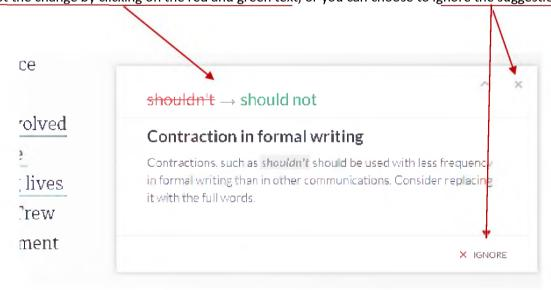


Viewing Feedback

Suggestions are shown to the right of the text. In this example, the student had selected "Academic Essay" as the document type, so you see suggestions to eliminate contractions, reduce wordiness, and avoid split infinitives.



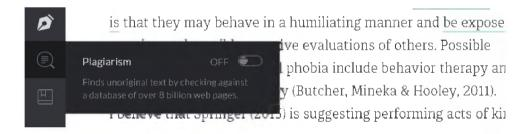
You can expand each suggestion to view a card with an explanation for the suggested change. You can accept the change by clicking on the red and green text, or you can choose to ignore the suggestion.





Plagiarism Detection and Vocabulary Enhancement Features

Grammarly also offers limited plagiarism detection, checking text against web content only. We recommend use of TurnItIn Plagiarism Detection software for a more robust plagiarism detection service. Instructors can access TurnItIn for use in their classes, and instructions can be found on accessing it via the Faculty Resources page on the Online Learning website (http://www.canton.edu/ol/pdf/AntiPlagiarism-Software.pdf).



You can also turn on Vocabulary enhancement, which offers suggestions to expand your vocabulary.



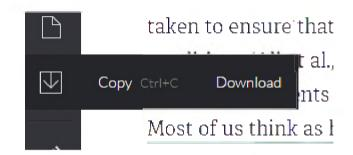


Exporting Documents and Reporting Options

Downloading Your Text

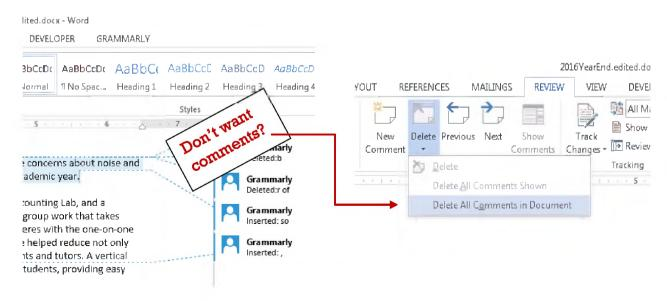
Once you've determined which revisions are valuable in improving your paper, you have the option to either copy-and-paste the revised text into a new document or to download it. If you uploaded a file, Grammarly will download the file in the original file format. (Note: This also means that if you copied

and pasted text into the window, the revised document will download as a .txt file.) The revised document will download with .edited appended to the filename, so if the original filename read AustenNarrative.doc, then the revised document from Grammarly would download as AustenNarrative.edited.doc.



Removing Grammarly's Comments

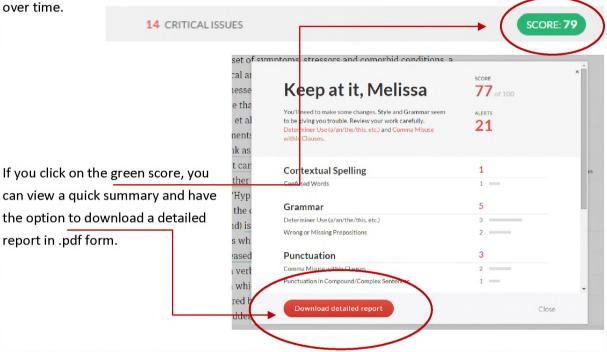
If you choose to download the edited text as a Word document, comments about the changes you made will appear in the right margin when you open the file. Instructors, however, will expect papers that are free of editing comments and notations, so to remove those comments, simply navigate to the Review tab in the ribbon and choose to Delete All Comments.





Reporting

You can also print a report of Grammarly's suggested changes. At the bottom right-hand corner of the screen, you will see tally of "critical issues" and a score. This score does not equate to the grade that your professor would give the assignment. Instead, it is a way to measure your relative improvement ...



Grammarly Apps



Grammarly also offers extensions and add-ins for Google Chrome, Microsoft Office, and Windows. Go to "Apps" for installation instructions.

Support

To submit a help request, visit Grammarly's support page here: http://support.grammarly.com/hc/en-us